

# International Journal of Research in Education and Science (IJRES)

www.ijres.net

A Qualitative Synthesis of Algebra Intervention Research

**Brittany L. Hott<sup>1</sup>, Rebecca Anne Dibbs<sup>2</sup>** <sup>1</sup>University of Oklahoma, United States <sup>2</sup>Texas A&M-Commerce, United States

## To cite this article:

Hott, B.L. & Dibbs, R.A. (2020). A qualitative synthesis of algebra intervention research. *International Journal of Research in Education and Science (IJRES)*, 6(1), 34-47.

The International Journal of Research in Education and Science (IJRES) is a peer-reviewed scholarly online journal. This article may be used for research, teaching, and private study purposes. Authors alone are responsible for the contents of their articles. The journal owns the copyright of the articles. The publisher shall not be liable for any loss, actions, claims, proceedings, demand, or costs or damages whatsoever or howsoever caused arising directly or indirectly in connection with or arising out of the use of the research material. All authors are requested to disclose any actual or potential conflict of interest including any financial, personal or other relationships with other people or organizations regarding the submitted work.



Volume 6, Issue 1, Winter 2020

ISSN: 2148-9955

## A Qualitative Synthesis of Algebra Intervention Research

#### Brittany L. Hott, Rebecca Anne Dibbs

| Article Info   | Abstract  |
|--|---|
| Article History  | Completion of a quality Algebra course by $8^{th}$ grade is a prerequisite for  |
| Received:<br>01 June 2018  | successful entry into STEM majors; thus best practices in this critical course<br>must be as equitable as possible to support STEM recruitment and retention.<br>However, if the research base for Algebra is under-examines some   |
| Accepted:<br>19 March 2019   | populations of students, structural inequity may be unintentionally built into<br>evidence-based practices. The purpose of this synthesis is to examine the ways<br>in which qualitative Algebra strategy research did –or did not- account for   |
| Keywords   | equity issues including gender, SES, rural students, special education status, ethnicity, and native language through theoretical and participant choices.  |
| Algebra intervention<br>Mathematics education<br>Special education<br>Mathematics difficulty<br>Mathematics disability | This synthesis used qualitative research integration techniques to provide a summary of fifty-eight qualitative investigations of Algebra 1 teaching strategies. The majority of studies specified constructivism, social constructivism, and situated cognition theoretical frameworks or did not specify a theoretical framework. The majority of research questions addressed the effectiveness of a particular pedagogical technique or intervention. Results suggest that the majority of study participants were Caucasian students from suburban localities and did not include sufficient detail necessary for replication. |

## Introduction

Access to, and completion of, a quality Algebra course by eighth grade is positively linked with success in higher-level mathematics courses, admission to college, and entry into STEM majors. Successful completion of an Algebra course is a prerequisite for entry into all STEM fields (Bottia, Stearns, Mickelson, Moller, & Parker, 2015; Gilmer, 2007; Maltese & Tai, 2011; Riegle-Crumb, King, Grodsky, & Muller, 2012). Furthermore, for students who declare an initial STEM major, they are most likely to leave the field after taking introductory calculus, and poor Algebra skills are the third most likely reason for a student to struggle in calculus (Rasmussen, Ellis, Zazkis, & Bressoud, 2014; Rasmussen & Ellis, 2013).

Since Algebra I is a critical prerequisite for STEM majors, it is important to all STEM educators that the research supporting best practices be as equitable as possible. Any achievement or access gaps between groups of students in Algebra I hinder access to advance mathematics study in high school and college admission (Hott & Carlson, 2017). These gaps in Algebra access and achievement will confound recruitment and retention of students in other STEM areas because the Algebra gaps have shrunk the pool of possible candidates (Mau, 2016).

To address the needs of students struggling to master mathematics content, both mathematics education and special education researchers have devoted much attention to quality Algebra instruction. One way to summarize study outcomes is through research synthesis. Research syntheses provide a means of systematically summarizing a large body of research (Scruggs et al., 2006). Within special education research syntheses have largely focused on group-experimental and single case studies using meta-analytic techniques to report math intervention outcomes. Several meta-analyses have synthesized mathematics interventions for students with learning disabilities (see Gersten et al., 2009; Marita & Hord, 2017), students with emotional and behavioral disorders (Templeton, Neel, & Blood, 2008), students with cognitive disabilities (Browder et al., 2008), and students who are "low achieving" (Baker, Gersten, & Lee, 2002). Findings suggest that a variety of self-management, schema-based, computer assisted instruction, and mnemonic strategies are beneficial. Further, explicit and direct instruction methods have increased the mathematics performance of students with disabilities.

Although, we have learned much about what constitutes quality mathematics instruction and intervention, little attention has been paid to the qualitative foundation of these large scale studies. Qualitative studies, used for

hypothesis generation for larger scale studies, form the basis for our understanding of what effective Algebra instruction is. If there are gaps in the qualitative foundation, the quantitative achievement studies' results are less generalizable. Such gaps in the research could lead to structural problems in how problems are presented to students, which in turn could codify the achievement gaps within the research-based best practices for Algebra instruction (Boaler, 2002). For example, the work of TODOS, an organization committed to language diversity and quality mathematics instruction, reports that the mathematics literature has focused almost exclusively on students who speak English as there home language; ignoring significant numbers of students. The following research question guided our work: To what extent does qualitative Algebra strategy research account for equity issues including gender, SES, rural students, special education status, ethnicity, and native language?

To develop an understanding of the perspectives of mathematics and special education researchers on Algebra I, we completed a qualitative synthesis. Unlike quantitative syntheses focused on deriving an effect size, qualitative syntheses focus on integrating themes and insights from individual investigations to understand the body of research while preserving the integrity of individual reports. We choose to complete a qualitative synthesis as the majority of work completed within mathematics education employ qualitative methods, recent requests for qualitative syntheses in mathematics education (Thunder & Berry III, 2016), increasing qualitative investigations within special education (Scruggs, Mastropieri, & McDuffie, 2006), and a recent call for the use of qualitative methods to develop an understanding of the nuances of interventions (Fuchs & Fuchs, 2017). Like previous qualitative syntheses conducted in special education (see Erwin, Brotherson, & Summers, 2011; Scruggs, Mastropieri, & McDuffie, 2007), we choose to treat each report as an "individual informant"; thus, original data is preserved and data can then be synthesized across studies.

We choose to analyze the theoretical frameworks that mathematics and special education researchers approached problems to better understand the lens through which the current corpus of research questions have been asked. We also worked to ensure that we had understanding of the context in which the research was conducted. For example, although rural students make up over 19% of school-aged children, they are often left out of the mathematics literature base (Feinberg, Nuijens, & Canter, 2005). If we can better understand the work of our colleagues, we are more likely to be able to use the research base to effectively meet the needs of practitioners and policy makers.

## Method

Our research team included both practitioners and researchers focused on meeting the mathematics needs of learners with exceptionalities. We sought to gain an understanding of the theories, types of questions mathematics education and special education researchers, the conditions under which investigations are completed including study settings and participants involved in completing Algebra studies us qualitative synthesis techniques.

#### **Search Procedures**

Due to the differences in terminology used across disciplines, we included any investigation that involved a strategy, intervention, or instructional technique with the goal of improving Algebra instruction in the synthesis. Research assistants completed searches of ERIC, PsychINFO, ProQuest, and JSTOR using various combinations of intervention, strategy, Algebra, math, mathematics, learning disability, and disability. Two assistants independently completed searches and recorded references using an Excel document. Copies of articles that met the aforementioned study inclusion criteria were uploaded to a DropBox® file so that articles could be accessed by all members of the research team.

Next, ancestral searches of reference lists and a descendant search of cited research using the Social Sciences Citation Index to identify reports that cited relevant research were completed. Finally, hand searches of prominent special education (e.g., *Exceptional Children, Journal of Special Education, Exceptionality, Learning Disabilities Research and Practice, Remedial and Special Education, Learning Disabilities Quarterly, Teacher Education and Special Education)* and mathematics education (e.g., *Education Studies in Mathematics, Journal for Research in Mathematics Education, For the Learning of Mathematics, The Journal of Mathematics Teacher Education, Mathematical Thinking & Learning, ZDM*) journals were completed. In keeping with previous qualitative syntheses in special education, we did not set date parameters. However, studies included were published between 1981-2016.

#### **Data Analysis**

To understand the questions and conditions under which Algebra studies have been conducted, the research team collaboratively developed coding conventions and a protocol including theory, study purpose, research questions, setting, and participants. After all relevant reports were collected and organized in a common digital file, each member of the research team read each report at least once. We then completed a quality check using the "credibility or trustworthiness" criteria developed by Bratlinger et al., (2005). We included all reports that met a minimum standard of quality and went though some form of peer review (i.e., dissertation or thesis committee, editorial board, conference chair). During initial reading, we individually took notes and recorded comments. Then we collaboratively developed a process for open coding. First, theory, purpose, and research questions were coded. Next, demographic variables were coded. Each report was independently coded by two members of the research team, discussed with the entire research team to resolve any discrepancies, and recorded in the team database. The process was recursive in that we continuously revised coding decisions to support consistent and systematic coding.

## **Results and Discussion**

Search results yielded 69 articles and dissertations that involved interventions, strategies, or techniques to improve Algebra instruction. Five dissertations were excluded as a peer-reviewed article was published based on the work. In all, 58 studies that met over 60% of Brantlinger et al.'s (2005) quality and relevance criteria in the synthesis. Inclusion and quality inter-rater reliability was 100%.

#### **Theoretical Perspective**

A theoretical stance was reported in 38 (66%) of the 58 investigations. Reports published in mathematics education journals were more likely to include a theoretical framework than reports published in special education or teacher education journals. Of the 31 reports published in mathematics education journals, mathematics conference proceedings, or dissertations completed within mathematics education departments, 19 (61.5%) included a theoretical perspective.

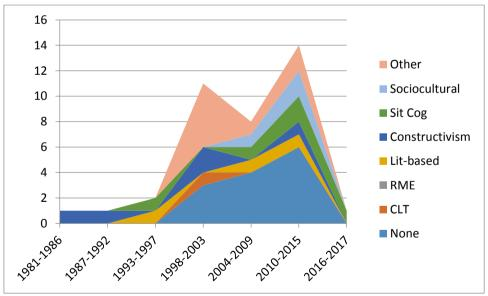


Figure 1. Mathematics Education Theoretical Perspectives

Prior to 2002, there were fewer qualitative studies published in mathematics education. Even the earliest study (Wagner, 1981) used an explicit theoretical perspective, but theoretical perspectives are not consistently used until 2010. Post 2002, the theoretical perspectives were most commonly not reported, situated cognition, or social constructivism. While there was increased theoretical diversity in the past five years, neither realistic mathematics education (RME) nor any critical theoretical perspectives have been used in any of the studies.

Only 6, (34%) of the studies published in special education or teacher education journals included a theoretical framework. The majority of studies specified constructivism, social constructivism, or situated cognition theoretical frameworks. The remaining studies used realistic mathematics education, structuralism, or other theoretical perspectives that were derived from the coding of a previously cited article. None of the reports that met the inclusion criteria that utilized critical theoretical frameworks, but both of the studied framed using RME reported positive outcomes for students' Algebra learning, including students with severe disabilities.

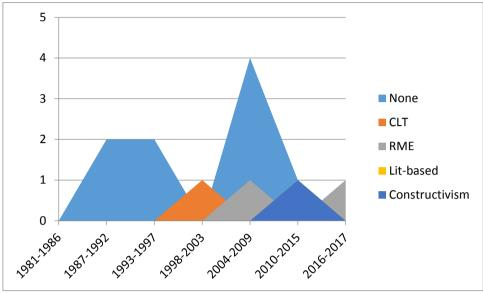


Figure 2. Special Education Theoretical Perspectives

#### **Research Questions**

Reports published in mathematics education, special education, and teacher education journals included similar questions. The majority of questions focused on instructional methods such as problem based learning, inquiry based instruction, and explicit instruction. Open coding the research questions revealed 11 categories, which are summarized in Table1.

|             | Table 1. Sample Research Questions   |
|-------------|--|
| Category    | Sample   |
| Problem     |  |
| Solving     | What strategies and representations do students use when solving problems?             |
| ·           | Which types of instrumental orchestration emerge in technology-rich classroom          |
| Technology  | teaching?  |
|             | We will examine how the combination of the task setting and the spreadsheet            |
|             | environment offered opportunities for pupils to move expressions of generality, and to |
| Curriculum  | give meaning to the manipulation of these expressions.                                 |
|             | To what extent do teacher and student discourse about math content reflect similar     |
| Discourse   | knowledge structures?  |
|             | To what extent did giving students an opportunity to choose their own type of          |
| Students'   | assignment in Algebra 1 increase student motivation to learn and positively affect     |
| Learning    | content mastery?   |
| U           | In what ways might students' engagement in representational practice support further   |
| Engagement  | mathematics learning?  |
| Instruction | Do students in the function-based group demonstrate a deeper relational understanding  |
| Method      | of simplifying expressions than do those in the traditional Algebra group?             |
| Prior       | Second, in what ways does prior knowledge of Algebra impact students' flexible use of  |
| Knowledge   | solution methods?  |
| U           | How are the EOC exam for Algebra I scores from students in the 10 Algebra I classes    |
| Testing     | related to differing instructional practices?  |
| Academic    | What adaptions or accommodations do teachers use to differentiate teaching and         |
| Ability     | learning activities to meet diverse student needs?                                     |
| Pedagogy    | Does our bridging pedagogy help students to better learn letter-symbolic Algebra?      |

| Table | 1. | Sample | Research | Questions |
|-------|----|--------|----------|-----------|
|       |    |        |          |           |

In mathematics education, the most common questions were intervention-based. Typically, these questions were combined with an additional question on student perceptions of the intervention, or with a quantitative question measuring achievement gains in a pretest/posttest design over the intervention unit. There are two small spikes in qualitative Algebra I research that coincide with the passage of NCLB and the adoption of the common core. During this time period, students' discussions, transition to Algebra, and problem solving through Algebra emerged as common supplementary questions to intervention studies (Figure 3). There were no specific research questions investigating the learning of underrepresented student groups. Although it is possible that such students were purposely recruited into studies the sparse data on participant descriptions prevent us from drawing conclusions that such recruitment occurred.

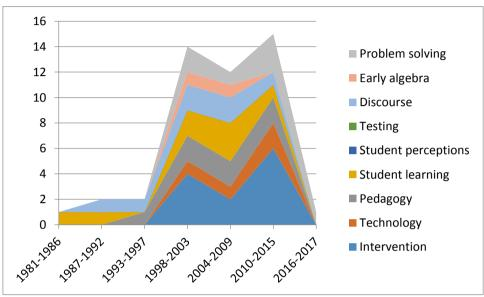


Figure 3. Mathematics Education Research Questions

In special education, qualitative research questions were embedded in mixed method studies until 2011. The quantitative questions were typically single case research designs, so the intervention and student perception questions were extensions of a single case social validity check. Although technology use has been a minor but consistent topic of research in qualitative Algebra I studies in mathematics education, technology was not a topic in qualitative special education research until after the passage of NCLB (Figure 4). There were no specific research questions investigating the learning of any specific underrepresented groups in Algebra I research, though participants were all students with mathematics disability or difficulty.

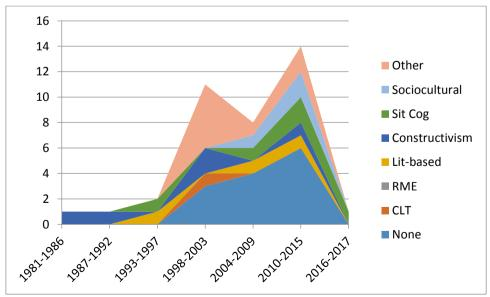


Figure 4. Special Education Research Questions

#### Setting

Overall, the setting descriptions were relatively scant (Table 2). In mathematics education, the only setting characteristic reported more than 50% of the time was whether the district was in an urban, suburban, or rural locality (56%); whereas the only characteristic that special education reported over 50% of the time was the geographic region in which the study occurred (77%). A significant portion of the schools at which the studies took place were suburban (14%), with little attention paid to rural districts (5%), but the large amount of unreported school type data (70%) makes it difficult to draw conclusions.

| Table 2. Percentage of Reports Including Setting Variables by Discipline |                       |                   |  |  |
|--|-----------------------|-------------------|--|--|
|  | Mathematics Education | Special Education |  |  |
| Public/Private/Charter   | 29%                   | 8%                |  |  |
| Geographic Region  | 44%                   | 77%               |  |  |
| Grade Level  | 40%                   | 31%               |  |  |
| School Size  | 16%                   | 38%               |  |  |
| Urban/Suburban/Rural   | 56%                   | 31%               |  |  |

The description of study setting was a median length of two sentences (range = 0.5) per report. The typical setting description included minimal demographic information such as the percentage of students receiving free and reduced lunch and ethnicity. Studies reported a variety of characteristics including geographical region, locality (rural, suburban, urban), or type (public, private, charter) but they majority did not go into detail significant enough to understand the conditions under which the strategy was implemented. However, a few studies provided descriptions that reported sufficient detail to understanding the study setting:

The participants were from a large area high school with a total enrollment of approximately 2200. The district is located in a rapidly-growing suburb of a major metropolitan area... The site high school was on a block schedule, and students met each of their classes for 90 minutes every other day. Lab sections met on the alternate days so that these students had mathematics every day. Students in the lab sections were graded on a pass/fail basis and received a local credit (not a mathematics credit) Brawner, 2001.

The following table summarizes the types of setting variables reported by each study. The categories in the table were the six levels of setting descriptions reported by any study. No study reported all six levels of setting description, though three studies did report five. Region and school type were the most commonly missing setting variables, though the grade level of the classroom studied was omitted from the school level description or given as participant description information. A study was credited with reporting grade level data in classroom description if it appeared anywhere in the setting description. Still, it is not always clear if the schools studied were high schools, middle schools, or elementary schools, much less if the participants were performing at or above grade level. However, the skew in reported data in 9<sup>th</sup> grade and below suggests that these participants were likely performing at least on grade level.

## **Participants**

The description of participants was a median length of two sentences (range = 0-7). Typically, grade level was reported and several studies included ethnicity and gender of the school population but not of the sample studied. The majority of studies that did specify participants were completed in suburban classrooms with Caucasian participants. Although, the majority of descriptions did not include sufficient detail to understand participants, a few studies included descriptions that provided an overall picture of the school population but less information about individual participants. For example, Kortering, McClannon, and Brazil (2008) report:

In high School A an estimated 12% of students were African American; 4% were Hispanic, non-Latino; and 4% were Asian, including Hmong. At High School B, 6% of students were in ethnic minorities (African American and Hispanic, non-Latino). The schools had 36% and 11% of their students receiving free or reduced-price lunches during the 2002 to 2003 school year, rates that may be underestimates of actual poverty rates in that eligible adolescents often fail to request lunch assistance once they enter high school.

| Study                           | Country                          | able 3. Summary of S<br>Region/ State | School                         | Location   | School   | Classroom   |
|---------------------------------|----------------------------------|---------------------------------------|--------------------------------|--|--|---|
| Study                           | Country                          | Region/ State                         | Туре                           | Location   | Description  | Description   |
| Al-Murani (2006)                |                                  |                                       | Private                        | Suburban   | K-8  |   |
| Baxter et al. (2005)            | USA                              | Pacific Northwest                     |                                |  | Middle<br>school   | 7 <sup>th</sup> grade                                       |
| Baxter et al. (2001)            | USA                              | Pacific Northwest                     |                                | Suburban &<br>Medium<br>sized city                 | Two<br>elementary<br>schools   | 7 <sup>th</sup> grade                                       |
| Beatty & Bruce (2012)           |                                  |                                       |                                |  | Two schools  | 7 <sup>th</sup> and 8 <sup>th</sup> grade                   |
| Bills et al. (2006)             |                                  |                                       |                                |  | Two<br>secondary<br>schools  |   |
| Boaler (1998)                   | United<br>Kingdom                |                                       |                                |  |  |   |
| Boaler (2002)                   |                                  |                                       |                                |  |  |   |
| Boaler & Staples (2008)         |                                  |                                       |                                | Urban,<br>Rural,<br>Coastal                        | Three high schools   | 25-35<br>students per<br>class                              |
| Borasi & Rose (1989)            |                                  |                                       |                                | Not<br>selective,<br>parental<br>choice            | One content-<br>based and one<br>process-based<br>school   |   |
| Brawner (2001)                  |                                  |                                       | Public                         | Suburban   | High school  | At-risk 9 <sup>tt</sup><br>graders                          |
| Brodie (2010)                   | South<br>Africa                  |                                       |                                |  | Well<br>resourced  | 9 <sup>th</sup> grade                                       |
| Carpenter et al. (1998)         |                                  |                                       |                                | One rural<br>school, two<br>unspecified<br>schools |  | 1 <sup>st</sup> , 2 <sup>nd</sup> , 3 <sup>r</sup><br>grade |
| Carraher et al. (2006)          | USA                              | Greater Boston<br>area                |                                | Multi-ethnic<br>community                          |  | Grades 2-4  |
| Cayton (2012)                   | USA                              | North Carolina                        | Public                         | Rural  | Four high<br>schools with<br>1:1 laptop<br>initiatives   |   |
| Chazan (1999)                   | USA                              | North East                            | Jewish<br>Private              |  |  | 9 <sup>th</sup> grade                                       |
| Chiu (2004)                     |                                  |                                       | Public                         | Large Urban  |  |   |
| Cobb et al. (1997)              |                                  |                                       |                                |  |  | 1 <sup>st</sup> grade                                       |
| Dahlstanl (2004)                |                                  |                                       |                                |  |  |   |
| Drijvers et al. (2010)          | Belgrain<br>and Dutch<br>Schools |                                       |                                |  |  | 8 <sup>th</sup> grade                                       |
| Earnest (2015)                  | USA                              | Northern<br>California                | Charter,<br>Public,<br>Private |  |  | Grades 5, 8   |
| Eisenman &<br>Chamberlin (2001) |                                  |                                       |                                |  | Vocational<br>schools,<br>comprehensiv<br>e high<br>schools,<br>alternative<br>school for<br>students with<br>behavior<br>problems |   |
| Falkner et al. (1999)           |                                  |                                       |                                |  |  | Grades 1, 2   |
| Fletcher et al. (2010)          |                                  |                                       |                                |  | Middle<br>school   | Self-<br>contained<br>classroom                             |

| Table 3. | Summary | of Setting | Variables | by Study |
|----------|---------|------------|-----------|----------|
|          |         |            |           |          |

| Godfrey (2011)                               |                      |                             |                                |                    | Gifted and talented elementary  | 8 <sup>th</sup> grade   |
|--|----------------------|-----------------------------|--------------------------------|--------------------|---|---|
| Haines (1996)                                | Western<br>Australia | Perth                       |                                |                    | school<br>Secondary   | 9 <sup>th</sup> grade   |
| Hallagan (2006)                              | USA                  | North east                  |                                | Urban              | school<br>Middle<br>school  |   |
| Herscovics &<br>Linchevski (1991)            | Canada               | Montreal                    | Parochial                      |                    |   | 7 <sup>th</sup> grade   |
| Huang et al. (2005)<br>Huntley et al. (2008) | USA<br>USA           | New Jersey<br>Midwest, West | Private                        |                    | High school   |   |
| Kieran (2001)                                | Canada               | Montreal                    | Private                        |                    | High school   |   |
| Kortering et al. (2007)                      | USA                  | South east                  |                                |                    | High school   |   |
| (2007)<br>Kortering et al.<br>(2009)         | USA                  | North Carolina              |                                |                    | High school   | 12-30<br>students per<br>class                                    |
| Kratofil (2014)                              |                      |                             |                                |                    |   |   |
| Lange (2014)                                 | USA                  | Southwest Virginia          | Public                         | Suburban           |   |   |
| Looi & Lim (2009)<br>Lowery (2003)           | Singapore<br>USA     | <br>Northern Virginia       | <br>Public                     | <br>Suburban       | <br>Three   |   |
| Lowery (2003)                                | USA                  | Normern virginia            | Fublic                         | Suburban           | EXCEL high<br>schools<br>(lowest<br>performing<br>schools in<br>district) |   |
| Lynch (2011)                                 | USA                  | West Virginia               |                                |                    | High schools  |   |
| Lynch, K., & Star<br>(2013)                  | USA                  | New England                 |                                |                    | Ten middle<br>and high  |   |
|  |                      |                             | D 11'                          |                    | schools   |   |
| Malloy and Malloy (1998)                     | USA                  | North Carolina              | Public                         | Rural,<br>suburban | High schools  |   |
| McClure (1999)                               | USA                  | North Central<br>Texas      |                                | Urban,<br>suburban |   |   |
| Moschkovich (2004)                           |                      |                             |                                |                    |   |   |
| Newton et al. (2010)                         |                      |                             |                                |                    | High school   | Grades 9, 10,<br>11   |
| Radford et al. (2007)                        | Canada               | Ontario                     |                                |                    |   |   |
| Riggs (2001)                                 | USA                  | North Central<br>Texas      |                                |                    | High school   | 9 <sup>th</sup> grade   |
| Rodriguez (2016)                             | USA                  | New Mexico                  |                                |                    |   | Individuals<br>with<br>intellectual<br>disabilities<br>ages 22-45 |
| Sagaskie (2014)                              | USA                  | Midwestern                  |                                |                    |   | 9 <sup>th</sup> grade   |
| Selling (2016)<br>Smith (2001)               |                      |                             |                                | <br>Urban          | <br>High schools  | Grades 6, 7   |
| Staats (2016)                                |                      |                             |                                |                    | College   | undergraduate   |
|  |                      |                             |                                |                    | U   | s   |
| Stacey et al. (2008)                         |                      |                             |                                |                    | Secondary schools   |   |
| Swafford et al. (2000)                       | USA                  | Midwestern                  |                                | Town               |   |   |
| Sylva (2014)                                 |                      |                             | Parochial                      |                    |   | Grades K-12   |
| Throne (2012)                                | USA                  | Northern<br>California      | Unified<br>School<br>Districts |                    |   |   |
| Wagner (1981)                                | USA                  | Bronx/Manhattan             | Public,<br>private             |                    | Middle and<br>high schools  |   |
| Walkington et al. (2013)                     | USA                  | Texas                       |                                | Urban              | High school   |   |
| Wohlgehagen (1992)                           | USA                  | North Central               |                                | Suburban           | High school   | 9 <sup>th</sup> grade   |
| Yerushalmy (2006)                            |                      | Texas                       |                                |                    |   | Grades 8, 9   |
| <i>Note</i> : = informatio                   | m not provid         | eu                          |                                |                    |   |   |

A more typical description is provided Kratofil (2013), "The demographics of the study participants reflected the overall demographics of the school with 95% white and 15.7% free and reduced lunch". Table 4 provides a summary of participant demographics. Most mathematics education studies reported the grade or the grade and gender of the participants but no other information. Both mathematics and special education reported IEP status, ethnicity, gender, native language, and SES rarely, which makes it impossible to evaluate how often underrepresented groups have been studied. Furthermore, half of the time that these participant characteristics were reported, they indicated that participants were white, medium to high SES.

| · rereentage of hepo | its including Student Level L                          | Demographic Variables by Discipli   |
|----------------------|--|---|
|                      | Mathematics Education                                  | Special Education   |
| IEP                  | 24%  | 38%   |
| Ethnicity            | 11%  | 15%   |
| Gender               | 29%  | 23%   |
| Grade                | 80%  | 38%   |
| Native Language      | 2%   | 0%  |
| SES                  | 7%   | 8%  |
|                      | IEP<br>Ethnicity<br>Gender<br>Grade<br>Native Language | Mathematics EducationIEP24%Ethnicity11%Gender29%Grade80%Native Language2% |

Table 4. Percentage of Reports Including Student Level Demographic Variables by Discipline

## Conclusion

Overall, it is difficult to determine who is being researched in Algebra studies due to the relatively few articles reporting rich setting and participant descriptions. Grade level alone is insufficient to understand the conditions under which strategies are implemented. The majority of study participants attended predominately suburban schools and included Caucasian students not eligible for free and reduced lunch. These practices suggest that current reports do not accurately represent the students attending our schools and that female students, students of color, students with disabilities, and students outside of the well-funded suburban districts may not be included in the Algebra literature base.

In addition to scant setting and participant description, many studies did not provide a theoretical perspective. Theoretical perspectives should be reported in research studies to provide readers with an understanding of how the study was constructed. Ideally, such perspectives are described in more than a single paragraph and linked to the research questions and analyses. Although realistic mathematics education (RME) has been a relatively popular theoretical perspective in undergraduate mathematics education (Gravemeijer & Doorman, 1999; Trenholm, Alcock, & Robinson, 2016), there were no Algebra studies employing RME as a theoretical perspective. Documenting a theoretical perspective may assist with enhancing communication across disciplines. As mathematics and special education researchers, there are several directions for inquiry in Algebra. More research is needed using Algebra in context, possibly with a realistic mathematics education lens. Critical gender and critical race theory may be beneficial in developing a more comprehensive understanding of Algebra strategies. Meta-theoretic frameworks such as the How People Learn (HPL) framework may also be useful lenses for further Algebra I inquiry (Melnikova, 2015).

Interestingly, the questions posed by mathematics and special education researchers involved similar phenomenon. This illustrates aligned goals including exploring strategies to meet the needs of all students, including students with mathematics difficulty or disability. Because similar questions are posed, it may be beneficial to collaboratively address areas of identified need.

## Recommendations

Algebra inquiry needs to widen beyond perception of being either a course for mathematically gifted students in middle school or something most students naturally learn in early high school. Use of a quality rubric, such as Bratlinger et al. (2005), may assist researchers with disseminating findings to a larger research community and with providing sufficient detail to support understanding what interventions under what conditions, for what children work to meet the needs of students, including students with mathematics difficulty or disability. In order to begin to patch the pipeline to the rest of STEM education, mathematics educators must deepen and broaden the body of Algebra I research to include representative samples of participants in both quantitative and qualitative inquiry.

#### Acknowledgements

We wish to thank the Texas A&M University-Commerce Global Fellows program for their generous research support through the Global Scholars Research Grant Competition. We also thank Cameron Carter, Raney Cortez, Meghann Holt, Taylor Kline, Amelia Martin, and Campbell Reid for their assistance with coding.

#### References

- Baker, S., Gersten, R., & Lee, D. S. (2002). A synthesis of empirical research on teaching mathematics to lowachieving students. *The Elementary School Journal*, 103(1), 51-73.
- Bottia, M. C., Stearns, E., Mickelson, R. A., Moller, S., & Parker, A. D. (2015). The Relationships among High School STEM Learning Experiences and Students' Intent to Declare and Declaration of a STEM Major in College. *Teachers College Record*, 117(3), n3.
- Brantlinger, E., Jimenez, R., Klingner, J., Pugach, M., & Richardson, V. (2005). Qualitative studies in special education. *Exceptional Children*, *71*(2), 195-207.
- Browder, D. M., Spooner, F., Ahlgrim-Delzell, L., Harris, A. A., & Wakemanxya, S. (2008). A meta-analysis on teaching mathematics to students with significant cognitive disabilities. *Exceptional Children*, 74(4), 407-432.
- Erwin, E. J., Brotherson, M. J., & Summers, J. A. (2011). Understanding qualitative metasynthesis: Issues and opportunities in early childhood intervention research. *Journal of Early Intervention*, 33(3), 186-200.
- Feinberg, T., Nuijens, K., & Canter, A. (2005). Workload vs. caseload: There's more to school psychology than numbers. NASP Communiqué, 33.
- Fuchs, D., & Fuchs, L. (2017). Critique of the national evaluation of Response to Intervention: A case for simpler frameworks. *Exceptional Children*, 83, 255-268. doi: 10.1177/0014402917693580
- Geary, D. C. (2004). Mathematics and learning disabilities. Journal of Learning Disabilities, 37, 4-15.
- Gersten, R., Chard, D. J., Jayanthi, M., Baker, S. K., Morphy, P., & Flojo, J. (2009). Mathematics instruction for students with learning disabilities: A meta-analysis of instructional components. *Review of Educational Research*, 79(3), 1202-1242.
- Gilmer, T. C. (2007). An understanding of the improved grades, retention and graduation rates of STEM majors at the Academic Investment in Math and Science (AIMS) Program of Bowling Green State University (BGSU). Journal of STEM Education: Innovations and Research, 8(1/2), 11.
- Gravemeijer, K., & Doorman, M. (1999). Context problems in realistic mathematics education: A calculus course as an example. *Educational studies in mathematics*, *39*(1-3), 111-129.
- Maltese, A. V., & Tai, R. H. (2011). Pipeline persistence: Examining the association of educational experiences with earned degrees in STEM among US students. *Science Education*, 95(5), 877-907.
- Marita, S. M., & Hord, C. (2017). Review of mathematics interventions for secondary students with learning disabilities. *Learning Disability Quarterly*, 40, 29-40. doi: 10.1177/0731948716657495
- Mau, W. C. J. (2016). Characteristics of US Students That Pursued a STEM Major and Factors That Predicted Their Persistence in Degree Completion. *Universal Journal of Educational Research*, 4(6), 1495-1500.
- Mazzocco, M. (2007). Defining and differentiating mathematical learning disabilities and difficulties. In D. Berch & M. Mazzocco (Eds.), *Why is math so hard for some children? The nature and origins of mathematics learning difficulties and disabilities* (pp. 29-47). Baltimore, MD: Paul H. Brooks.
- Melnikova, Y. (2015). Alignment in students, teaching assistants, and instructors on the purpose and practice of calculus I labs (Doctoral dissertation, Texas State University).
- National Mathematics Advisory Panel. (2008). Foundations for Success: The Final Report of the National Mathematics Advisory Panel, U.S. Department of Education: Washington, DC.
- Rasmussen, C., & Ellis, J. (2013). Who is switching out of calculus and why. In *Proceedings of the 37th Conference of the International Group for the Psychology of Mathematics Education* (Vol. 4, pp. 73-80).
- Rasmussen, C., Ellis, J., Zazkis, D., & Bressoud, D. (2014). Features of successful calculus programs at five doctoral degree granting institutions. In *Proceedings of the joint meeting of PME38 and PME-NA36* (Vol. 5, pp. 33-40).
- Riegle-Crumb, C., King, B., Grodsky, E., & Muller, C. (2012). The more things change, the more they stay the same? Prior achievement fails to explain gender inequality in entry into STEM college majors over time. *American Educational Research Journal*, 49(6), 1048-1073.
- Scruggs, T. E., Mastropieri, M. A., & McDuffie, K. (2006). Summarizing qualitative research in special education: Purposes and procedures. In T. E. Scruggs & M. A. Mastropieri (Eds.). Advances in learning and behavioral disabilities: Vol. 19. Applications of research methodology (pp. 325-346). Oxford: UK: Elsevier.

Scruggs, T. E., Mastropieri, M. A., & McDuffie, K. (2007). Co-teaching in inclusive classrooms: A metasynthesis of qualitative research. *Exceptional Children*, *73*, 392-416.

- Semler, S.W. (1997). Systematic agreement: A theory of organizational alignment. *Human Resource Development Quarterly*, 8(1), 23-40.
- Templeton, T. N., Neel, R. S., & Blood, E. (2008). Meta-analysis of math interventions for students with emotional and behavioral disorders. *Journal of Emotional and Behavioral Disorders*, *16*(4), 226-239.
- Thunder, K., & Berry III, R. Q. (2016). The Promise of Qualitative Metasynthesis for Mathematics Education. *Journal for Research in Mathematics Education*, 47(4), 318-337.
- TODOS. TODOS: Mathematics for ALL Excellence and Equity in Mathematics. Retrieved from: www.todos math.org
- Trenholm, S., Alcock, L., & Robinson, C. (2016). The instructor experience of fully online tertiary mathematics: a challenge and an opportunity. *Journal for Research in Mathematics Education*, 47(2), 147-161.

| Author Information                      |                      |  |  |
|---|----------------------|--|--|
| Brittany L Hott                         | Rebecca Anne Dibbs   |  |  |
| University of Oklahoma                  | Texas A&M-Commerce a |  |  |
| United States                           | United States        |  |  |
| Contact e-mail: brittany.hott@tamuc.edu |                      |  |  |

#### Appendix. References for Studies included in the Analysis

- \*Al-Murani, T. (2006, July). Teachers' awareness of dimensions of variation: A mathematics intervention project. In *Proceedings of the 30th Conference of the International Group for the Psychology of Mathematics Education* (Vol. 2, pp. 25-32).
- \*Baxter, J. A., Woodward, J., & Olson, D. (2001). Effects of reform-based mathematics instruction on low achievers in five third-grade classrooms. The Elementary School Journal, 101(5), 529-547.
- \*Baxter, J. A., Woodward, J., & Olson, D. (2005). Writing in mathematics: An alternative form of communication for academically low-achieving students. *Learning Disabilities Research & Practice*, 20(2), 119-135.
- \*Beatty, R. (2007). Young students' understanding of linear functions: Using geometric growing patterns to mediate the link between symbolic notation and graphs. In T. Lamberg (Ed.),Proceedings of the 29thAnnual Meeting of the North American Chapter of the International Group for the Psychology of Mathematics Education. Lake Tahoe, NV: University of Nevada.
- \*Beatty, R., & Bruce, C. (2012). Supporting students with learning disabilities to explore linear relationships using online learning objects. *PNA*, 7(1), 21-39.
- \*Bills, L., Ainley, J., & Wilson, K. (2006). Modes of Algebraic communication -moving from spreadsheets to standard notation. *For the learning of mathematics*, 26(1), 41-47.
- \*Boaler, J. (1998). Open and closed mathematics: Student experiences and understandings. Journal for research in mathematics education, 41-62.
- \*Boaler, J. (2002). Learning from teaching: Exploring the relationship between reform curriculum and equity. Journal for research in mathematics education, 239-258.
- \*Boaler, J., & Staples, M. (2008). Creating mathematical futures through an equitable teaching approach: The case of Railside School. Teachers College Record, 110(3), 608-645.
- \*Borasi, R., & Rose, B. J. (1989). Journal writing and mathematics instruction. *Educational Studies in Mathematics*, 20(4), 347-365.
- \*Brawner, B. F. (2001). A function-based approach to Algebra: Its effects on the achievement and understanding of academically disadvantaged students. Unpublished doctoral dissertation, University of Texas-Austin.
- \*Brodie, K. (2000). Teacher intervention in small-group work. For the Learning of Mathematics, 20(1), 9-16.
- \*Carpenter, T. P., Franke, M. L., Jacobs, V. R., Fennema, E., & Empson, S. B. (1998). A longitudinal study of invention and understanding in children's multidigit addition and subtraction. *Journal for research in mathematics education*, 3-20.
- \*Carraher, D. W., Schliemann, A. D., Brizuela, B. M., & Earnest, D. (2006). Arithmetic and Algebra in early mathematics education. *Journal for Research in Mathematics Education*, *37*(2), 87-115.
- \*Cayton, C. S. A. (2012). Teachers' Implementation of Pre-Constructed Dynamic Geometry Tasks in Technology-Intensive Algebra 1 Classrooms. North Carolina State University.
- \*Chazan, D. (1999). On teachers' mathematical knowledge and student exploration: A personal story about teaching a technologically supported approach to school Algebra. *International Journal of Computers for Mathematical Learning*, *4*, 121-149.
- \*Chiu, M. M. (2004). Adapting teacher interventions to student needs during cooperative learning: How to improve student problem solving and time on-task. American educational research journal, 41(2), 365-399.
- \*Cobb, P, Boufi, A., McClain, K., & Whitenack, J. (1997). Reflective discourse and collective reflection. *Journal for Research in Mathematics Education*, 28(3), 258-277
- \*Drijvers, P., Doorman, M., Boon, P., Reed, H., & Gravemeijer, K. (2010). The teacher and the tool: instrumental orchestrations in the technology-rich mathematics classroom. *Educational Studies in Mathematics*, 75, 213-234.
- \*Earnest, D. (2015). From number lines to graphs in the coordinate plane: Investigating problem solving across mathematical representations. *Cognition and Instruction*, 33(1), 46-87. doi: 10.1080/0737008.2014.994634
- \*Eisenman, L. T., & Chamberlin, M. (2001). Implementing self-determination activities: Lessons from schools. Remedial and Special Education, 22(3), 138-147.
- \*Falkner, K. P., Levi, L., & Carpenter, T. P. (1999). Children's understanding of equality: A foundation for Algebra. *Teaching Children Mathematics*, 6(4), 232-237.
- \*Fletcher, D., Boon, R. T., & Cihak, D. F. (2010). Effects of the TOUCHMATH program compared to a number line strategy to teach addition facts to middle school students with moderate intellectual disabilities. *Education and Training in Autism and Developmental Disabilities*, 449-458.
- \*Godfrey, K. (2013). Using Student Choice in Algebra 1 to Increase Student Motivation and Content Mastery (Doctoral dissertation, CALDWELL COLLEGE).

- \*Haines, D.H. (1996). The implementation of a "function" approach to introductory Algebra: A case study of teacher cognitions, teacher actions, and the intended curriculum. *Journal for Research in Mathematics Education*, 27(5), 582-602.
- \*Hallagan, J. E. (2006). The case of Bruce: A teacher's model of his students' Algebraic thinking about equivalent expressions. *Mathematics Education Research Journal*, 18(1), 103-123.
- \*Herscovics, N., & Linchevski, L. (1991). A cognitive gap between arithmetic and Algebra. *Educational Studies in Mathematics*, 27, 59-78.
- \*Huang, J., Normandia, B., & Greer, Sandra (2005). Communicating mathematically: Comparison of knowledge structures in teacher and student discourse in a secondary math classroom. *Communication Education*, 54(1), 34-51.
- \*Huntley, M. A., Rasmussen, C. L., Villarubi, R. S., Sangtong, J., & Fey, J. (2000). Effects of Standards- based mathematics education: A study of the Core-Plus Mathematics Project Algebra and functions strand. Journal for Research in Mathematics E
- \*Kieran, C. (2001). The mathematical discourse of 13-year-old partnered problem solving and its relation to the mathematics that emerges. *Educational Studies in Mathematics*, *46*, 187-228.
- \*Kortering, L. J., deBettencourt, L. U., & Braziel, P. M. (2005). Improving performance in high school Algebra: What students with learning disabilities are saying. *Learning Disability Quarterly*, 28(3), 191-203.
- \*Kortering, L. J., McClannon, T. W., Braziel, P. M. (2008). A look at what Algebra and biology students with and without high incidence conditions are saying. *Remedial and Special Education*, 29(6), 352-363.
- \*Kratofil, M. D. (2014). A case study of a" double-dose" mathematics intervention (Doctoral dissertation, Northeastern University).
- \*Lange, T. M. (2014). Interim Assessment Data: A Case Study on Modifying Instruction Based on Benchmark Feedback (Doctoral dissertation, Liberty University).
- \*Looi, C. -K., & Lim, K. -S. (2009). From bar diagrams to letter-symbolic Algebra: a technology-enabled bridging. *Journal of Computer Assisted Learning*, 25, 358-374.
- \*Lowery, L. M. (2003). Instructional strategies and practices used to enhance student success in the high school Algebra I inclusive classroom (Doctoral dissertation, Virginia Tech).
- \*Lynch, K., & Star, J. R. (2013). Views of struggling students on instruction incorporating multiple strategies in Algebra I: An exploratory study. *Journal for Research in Mathematics Education*, 45(1), 6-18.
- \*Lynch, S. D. (2011). Educators' Perceptions of Preparation and Practice for Teaching Algebra I to Students with Mathematical Learning Disabilities. West Virginia University.
- \*Malloy, C. E., & Malloy, W. W. (1998). Resiliency and Algebra 1: A promising non-traditional approach to teaching low-achieving students. *The Clearing House: A Journal of Educational Strategies, Issues, and Ideas*, 71(5), 314-317. doi: 10.1080/00098659809602735
- \*McClure, M. S. (1999). A study of block scheduling and instructional strategies and their influence on Algebra achievement in classrooms throughout north central Texas (Doctoral dissertation, University of North Texas).
- \*Moschkovich, J. N. (2004). Appropriating mathematical practices: A case study of learning to use and explore functions through interaction with a tutor. *Educational Studies in Mathematics*, 55(1/3), 49-80.
- \*Newton, K. J., Star, J. R., & Lynch, K. (2010). Understanding the development of flexibility in struggling Algebra students. *Mathematical Thinking and Learning*, *12*(4), 282-305.
- \*Radford, L., Bardini, C., & Sabena, C. (2007). Perceiving the general: The multisemiotic dimension of students' Algebraic activity. *Journal for Research in Mathematics Education*, 38(5), 507-530.
- \*Riggs, E. B. (2001). The effect of a function-based approach to teaching pre-Algebra in a 9<sup>th</sup>-grade introduction to Algebra course. (Doctoral dissertation, Baylor University).
- \*Rodriguez, A. M. (2016). Learning to apply Algebra in the community for adults with intellectual developmental disabilities. *Intellectual and Developmental Disabilities*, 54(1), 19-31.
- \*Sagaskie, E. E. (2014). The effect of instruction in alternative solutions on American ninth-grade Algebra I students' problem solving performance. (Doctoral dissertation, Southern Illinois University).
- \*Selling, S. K. (2016). Learning to represent, representing to learn. *Journal of Mathematical Behavior*, 41, 191-209.
- \*Smith, J. E. (2001). The effect of the Carnegie Algebra Tutor on student achievement and attitude in introductory high school Algebra (Doctoral dissertation, Virginia Polytechnic University).
- \*Staats, S. (2016). From speaking to writing: The role of the reversal poetic structure in problem-solving. In Wood, M. B., Turner, E. E., Civil, M., & Eli, J. A. (Eds.). (2016). *Proceedings of the 38th annual meeting of the North American Chapter of the International Group for the Pyschology of Mathematics Education*. Tucson, AZ: The University of Arizona.
- \*Stacey, K., MacGregor, M. (2000). Learning the Algebraic method of solving problems. *Journal of Mathematical Behavior*, 18(2), 149-167.

- \*Swafford, J. O., & Langrall, C. W. (2000). Grade 6 students' preinstructional use of equations to describe and represent problem situations. *Journal for Research in Mathematics Education*, *31*(1), 89-112.
- \*Sylva, A. W. (2014). Using the process of writing to reveal changes in middle school students' Algebraic reasoning in response to open-ended writing prompts. (Doctoral dissertation, University of Hawai'i at Manoa).
- \*Throne, K. C. (2012). Preparing special day students to meet California graduation requirements in mathematics: Strategies of successful teachers. (doctoral dissertation, Saint Mary's College of California).
- \*Wagner, S. (1981). Conservation of equation and function under transformations of variable. *Journal for Research in Mathematics Education*, 12(2), 107-118.
- \*Walkington, C. A., Petrosini, A., & Sherman, M., (2013). Supporting Algebraic reasoning through personalized story scenarios: How situational understanding mediates performance. *Mathematical Thinking and Learning*, 15(2), 89-120.
- \*Walkington, C. A., Sherman, M., Petrosino, A. (2012). "Playing the game" of story problems: Coordinating situation-based reasoning with Algebraic representation. *The Journal of Mathematical Behavior*, 31, 174-195.
- \*Wohlgehagen, K. S. (1992). A comparison of the attitude and achievement in mathematics of Algebra I students using computer-based instruction and traditional instructional methods. (Doctoral dissertation, University of North Texas).
- \*Yerushalmy, M. (2006). Slower Algebra students meet faster tools: Solving Algebra word problems with graphing software. *Journal for Research in Mathematics Education*, *37*(5), 356-387.